Survivor Needs Analysis

Introduction

In the accompanying material, you will find an analysis of your financial goals for your family compared to the assets/benefits that you have indicated are available to meet those goals.

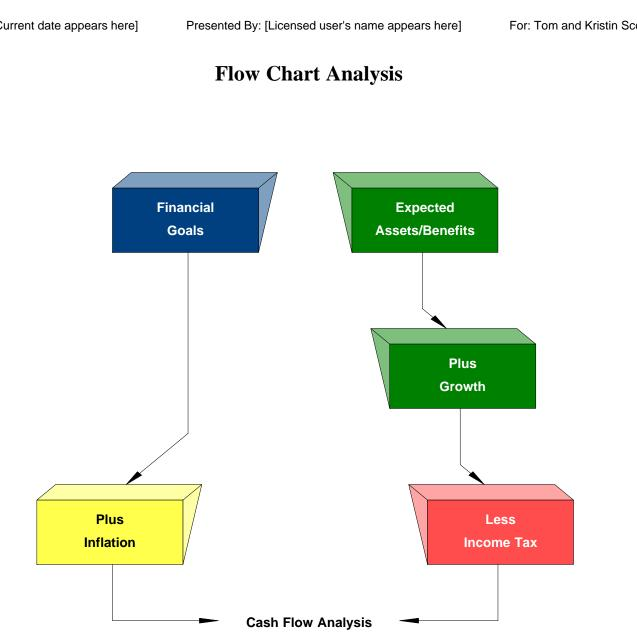
The report is in four parts:

- 1. A summary of the analysis;
- 2. A review of financial goals;
- 3. A review of expected assets/benefits;
- 4. Survivor needs analysis calculations.

The precision of the analysis is dependent upon the accuracy of the financial data utilized. You should be certain that all the data is an accurate reflection of your economic expectations.

The analysis draws very important conclusions that you must review in conjunction with your overall financial planning. If the expected assets/benefits are not sufficient to meet your financial goals, this will be reflected in the report and a course of action will be recommended to you. On the other hand, if the expected assets/benefits are adequate to meet your financial goals, you will be advised of this.

It is important to remember that what is presented in the study is only a current "snapshot" of your financial picture. Some of the premises and conditions on which the calculations are based may change. You should arrange for an annual review to evaluate the consequences of modifications to the assumptions. Following this procedure assures that you will have timely access to this critically important planning information.



Survivor Needs Analysis

Date: [Current date appears here]

For: Tom and Kristin Scott

Summary of Survivor Needs Analysis

Summary Page: 1 Presented By: [Licensed user's name appears here] Date: [Current date appears here]]	For: Tom and Kristin Scott
	First Year	Total for All Years
Financial Goals		
For Final Expenses For Mortgages For an Emergency Fund For Education For Family Income Upgrade Home Legacy at Age 25 for Daisy Legacy at Age 25 for Jody Total Financial Goals	20,000 190,000 25,000 0 30,900 25,000 0 0 \$290,900	20,000 190,000 25,000 566,882 574,706 25,000 50,000 50,000 \$0,000
Expected Assets/Benefits		
Liquid Assets* Social Security - Adj. for Cost of Living @ 3.00%	782,009 39,716	782,009 457,250
Total Expected Assets/Benefits	\$821,725	\$1,239,259

*Cash and cash equivalents of \$285,000 plus proceeds of current life insurance of \$497,009.

Conclusion and Recommendation

We have compared the year-by-year relationship between your financial goals and expected assets/benefits.

Based on your assumptions, this plan is in perfect balance. No additional life insurance is required at this time.

A Review of Financial Goals Desired

Financial Goals Page: 1 Date: [Current date appears here] Presented By: [Licensed user's name appears here]

For: Tom and Kristin Scott

Year	(1)	(2)	(3) For	(4)	(5)	(6)	(7) Financial
Following	Immediate	For	Family		Legacy	Legacy at Age	Goals
Death	Cash Needs*	Education	Income	Upgrade Home	at Age 25 for Daisy	25 for Jody	Desired
						20 101 300y	
1	235,000	0	30,900	25,000	0	0	290,900
2	0	0	31,827	0	0	0	31,827
3	0	0	32,782	0	0	0	32,782
4	0	0	33,765	0	0	0	33,765
5	0	0	34,778	0	0	0	34,778
6	0	0	35,822	0	0	0	35,822
7	0	0	36,896	0	0	0	36,896
8	0	41,057	38,003	0	0	0	79,060
9	0	42,699	39,143	0	0	0	81,842
10	0	88,815	40,317	0	0	0	129,132
11	0	92,367	41,527	0	0	0	133,894
12	0	96,062	42,773	0	0	0	138,835
13	0	99,904	44,056	0	0	0	143,960
14	0	51,950	45,378	0	0	0	97,328
15	0	54,028	46,739	0	0	0	100,767
16	0	0	0	0	50,000	0	50,000
17	0	0	0	0	0	0	0
18	0	0	0	0	0	50,000	50,000
	235,000	566,882	574,706	25,000	50,000	50,000	1,501,588

Column (2) includes a cost of living adjustment of 4.00%. Column (3) includes a cost of living adjustment of 3.00%. *Immediate Cash Needs include: \$20,000 for Final Expenses \$190,000 for Mortgages \$25,000 for an Emergency Fund

Page 4 of 8

A Review of Expected Assets/Benefits

Expected Assets/Benefits Page: 1 Date: [Current date appears here] Presented By: [Licensed user's name appears here]

For: Tom and Kristin Scott

Year Following Death	(1) Liquid Assets*	(2) After Tax Income from Social Security	(3) Expected Assets and Benefits
1	782,009	39,716	821,725
2	0	41,856	41,856
3	0	44,405	44,405
4	0	47,109	47,109
5	0	49,977	49,977
6	0	53,022	53,022
7	0	56,251	56,251
8	0	59,676	59,676
9	0	31,655	31,655
10	0	33,583	33,583
11	0	0	0
12	0	0	0
13	0	0	0
14	0	0	0
15	0	0	0
16	0	0	0
10	0	0	0
18	0	0	0
	782,009	457,250	1,239,259
		,200	.,200,200

*Cash and cash equivalents of \$285,000 plus proceeds of current life insurance of \$497,009.

Column (2) includes a cost of living adjustment of 3.00%.

Survivor Needs Analysis Calculations

Calculations Page: 1 Date: [Current date appears here] Presented By: [Licensed user's name appears here]

For: Tom and Kristin Scott

	Ass Tax E		ssur Inter	rvivor's ned Asset rest Rate 5.00%	Total Cash Flow Required 262,329	Additional Asset Required 0	
	Cash Flow Analysis			Asset Activity Required			
	(1)	(2)		(3)	(4)	(5)	(6)
Year Following Death	Financial Goals Desired -	Expected Assets and Benefits	=	Annual Cash Flow Required	Beginning of Year Balance ir Additional Asset*	Additional Asset	Year End After Tax Accrual Value of Add'l Asset
1	290,900	821,725		-530,825		0 530,825	548,077
2	31,827	41,856		-10,029	548,07		576,244
3	32,782	44,405		-11,623	576,24		606,973
4	33,765	47,109		-13,344	606,97		640,477
5	34,778	49,977		-15,199	640,47	7 655,676	676,986
6	35,822	53,022		-17,200	676,98	6 694,186	716,747
7	36,896	56,251		-19,355	716,74		760,025
8	79,060	59,676		19,384	760,02		764,712
9	81,842	31,655		50,187	764,71		737,747
10	129,132	33,583		95,549	737,74	7 642,198	663,070
11	133,894	0		133,894	663,07		546,374
12	138,835	0		138,835	546,37		420,784
13	143,960	0		143,960	420,78		285,821
14	97,328	0		97,328	285,82		194,619
15	100,767	0		100,767	194,61	9 93,852	96,902
16	50,000	0		50,000	96,90		48,426
17	0	0		0	48,42		50,000
18	50,000	0		50,000	50,00	0 0	0
	1,501,588	1,239,259		262,329			

This table shows escrow calculations (columns 4, 5, 6) necessary to generate the cash flow shown in column (3). Calculation formulas are:

Column (5) = column (4) minus column (3)

Column (6) = column (5) plus after tax interest credit

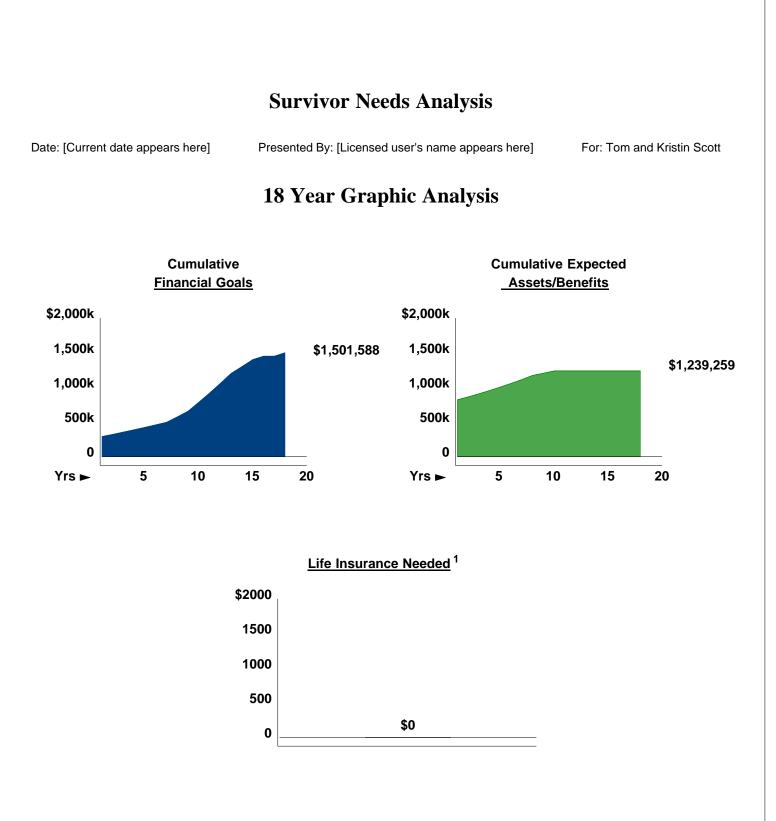
*The source of the beginning balance shown in this column is either the allocation of other assets made available or the assumed proceeds of the recommended additional life insurance.

18 Year Residual Value Summary

Column (6) residual value

\$0

The above calculations are based on financial data and assumptions furnished by the client.



¹The amount of life insurance needed is a function of cumulative financial goals less cumulative expected assets/benefits, adjusted for time/use of money.

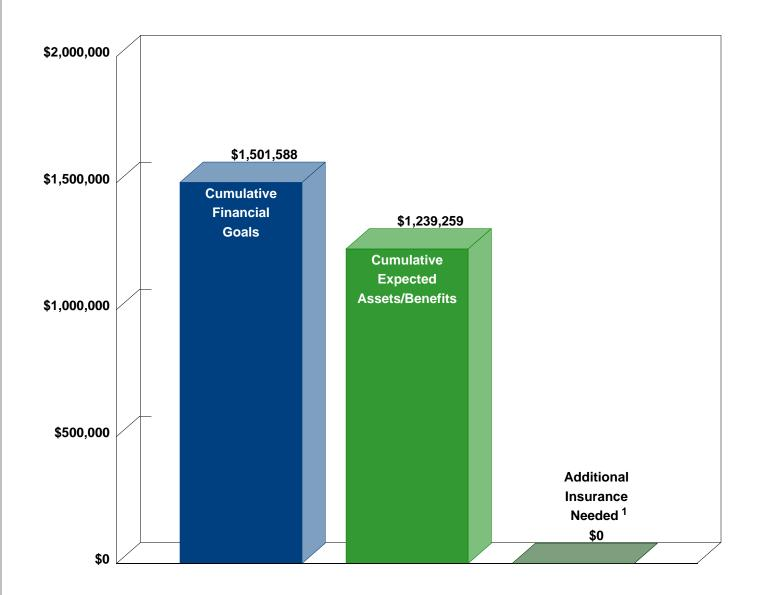


Date: [Current date appears here]

Presented By: [Licensed user's name appears here]

For: Tom and Kristin Scott

18 Year Graphic Analysis



¹The amount of life insurance needed is a function of cumulative financial goals less cumulative expected assets/benefits, adjusted for time/use of money.