Cash Value Cost of Ignoring Life Insurance (Roth IRA vs. IUL)

For: Erin Coppola



Presented By:

[Licensed user's name appears here]

Preface

A decision to acquire additional life insurance can represent one of several significant phases in your overall financial planning.

An important part of this decision involves the comparison of the life insurance policy to alternative investment possibilities.

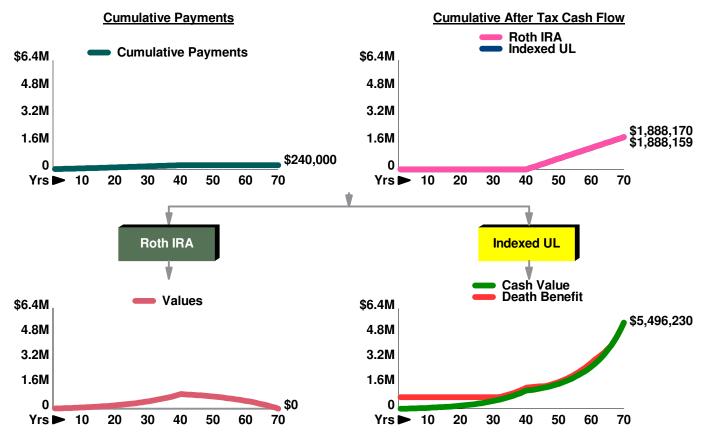
To help you make an informed decision about acquiring the policy, the accompanying presentation shows financial data regarding life insurance compared to a Roth IRA.

The study offers information from which you and your advisers can draw informed conclusions about the suitability of either plan.

Following are major features of the life insurance policy for you to consider as part of your overall assessment:

- 1. Accumulating cash values;
- 2. Income tax deferred growth of cash values;
- 3. Competitive current interest rate;
- 4. Tax free access to cash values via policy loans;
- 5. Income tax free death benefits;
- 6. Probate free death benefits:
- 7. Privacy of all transactions;
- 8. Advance of death benefits in certain adverse health circumstances -- as defined in the policy contract.

Favorable income tax consequences combine with significant policy values and benefits to produce a life insurance solution that has a considerable amount of financial leverage.



This graphic assumes the non-guaranteed values shown continue in all years. This is not likely, and actual results may be more or less favorable.

Roth IRA vs. Indexed Universal Life

Presented By: [Licensed user's name appears here]

Insured: Erin Coppola

Comparison

Roth IRAIncomeIndexed ULInitialInitialYieldTax RateInterest RatePaymentDeath Benefit7.00%28.00%7.00%5,500730,708

		Roth IRA			Indexed Universal Life					
Year	Female Age	(1) Annual Deposit to the Account	(2) After Tax Cash Flow from the Account	(3) Investment Income	(4) Year End Account Value	(5) Policy Premium	(6) After Tax Policy Loan Proceeds	(7) Year End Accum Value*	(8) Year End Cash Value*	(9) Death Benefit
1	30	5,500	0	385	5,826	5,500	0	3,840	0	730,708
2	31	5,500	0	793	11,998	5,500	0	7,963	Ö	730,708
3	32	5,500	0	1,225	18,535	5,500	Ö	12,390	ő	730,708
4	33	5,500	0	1,682	25,461	5,500	0	17,139	3,935	730,708
5	34	5,500	0	2,167	32,797	5,500	0	22,235	9,133	730,708
6	35	5,500	0	2,681	40,568	5,500	0	27,700	14,701	730,708
7	36	5,500	0	3,225	48,799	5,500	0	33,561	23,163	730,708
8	37	5,500	0	3,801	57,519	5,500	0	39,851	32,055	730,708
9	38	5,500	0	4,411	66,757	5,500	0	46,606	41,411	730,708
10	39	5,500	0	5,058	76,541	5,500	0	53,860	51,266	730,708
11	40	5,500	0	5,743	86,906	5,500	0	63,428	63,428	730,708
12	41	5,500	0	6,468	97,886	5,500	0	73,751	73,751	730,708
13	42	5,500	0	7,237	109,517	5,500	0	84,884	84,884	730,708
14	43	5,500	0	8,051	121,837	5,500	0	96,890	96,890	730,708
15	44	5,500	0	8,914	134,888	5,500	0	109,828	109,828	730,708
16	45	5,500	0	9,827	148,713	5,500	0	123,766	123,766	730,708
17	46	5,500	0	10,795	163,358	5,500	0	138,792	138,792	730,708
18	47	5,500	0	11,820	178,872	5,500	0	154,982	154,982	730,708
19	48	5,500	0	12,906	195,305	5,500	0	172,425	172,425	730,708
20	49	5,500	0	14,056	212,713	5,500	0	191,216	191,216	730,708
21	50	6,500	0	15,345	232,212	6,500	0	212,479	212,479	730,708
22	51	6,500	0	16,710	252,868	6,500	0	235,398	235,398	730,708
23	52	6,500	0	18,156	274,748	6,500	0	260,104	260,104	730,708
24	53	6,500	0	19,687	297,926	6,500	0	286,742	286,742	730,708
25	54	6,500	0	21,310	322,479	6,500	0	315,466	315,466	730,708
26	55	6,500	0	23,029	348,487	6,500	0	346,441	346,441	730,708
27	56	6,500	0	24,849	376,038	6,500	0	379,873	379,873	730,708
28	57	6,500	0	26,778	405,222	6,500	0	415,981	415,981	730,708
29	58	6,500	0	28,821	436,137	6,500	0	454,995	454,995	730,708
30	59	6,500	0	30,985	468,886	6,500	0	497,174	497,174	730,708
		175,000	0			175,000	0			

Management fees reflected in column (4): 1.00%

*This illustration assumes the nonguaranteed values shown continue in all years. This is not likely, and actual results may be more or less favorable. This illustration is not valid unless accompanied by a basic illustration from the issuing life insurance company.

30 Year Summary

	Roth IRA	Indexed UL
After Tax Payments	175,000	175,000
After Tax Cash Flow	0	0
Living Values	468,886	497,174
Death Benefit	468,886	730,708

Date: [Current date appears here] Page 2 of 7

Roth IRA vs. Indexed Universal Life

Presented By: [Licensed user's name appears here]

Insured: Erin Coppola

Comparison

Roth IRA Income Indexed UL Initial Initial Yield Tax Rate Interest Rate Payment Death Benefit 7.00% 28.00% 7.00% 5,500 730,708

		D-sh IDA			to describe the transport of the					
		Roth IRA					Inde	xed Universal Life		
		(1) Annual	(2) After Tax	(3)	(4)	(5)	(6) After Tax	(7)	(8)	(9)
		Deposit	Cash Flow		Year End		Policy	Year End	Year End	
	Female	to the	from the	Investment	Account	Policy	Loan	Accum	Cash	Death
Year	Age	Account	Account	Income	Value	Premium	Proceeds	Value*	Value*	Benefit
31	60	6,500	0	33,277	503,576	6,500		542,806	542,806	730,708
32	61	6,500	0	35,705	540,324	6,500	0	592,218	592,218	758,039
33	62	6,500	0	38,278	579,250	6,500	Ö	645,661	645,661	813,532
34	63	6,500	0	41,003	620,485	6,500	0	703,334	703,334	872,134
35	64	6,500	0	43,889	664,165	6,500	Ō	765,574	765,574	934,000
36	65	6,500	0	46,947	710,436	6,500	Ō	832,747	832,747	999,297
37	66	6,500	0	50,186	759,450	6,500	0	905,189	905,189	1,077,175
38	67	6,500	0	53,617	811,371	6,500	0	983,303	983,303	1,160,297
39	68	6,500	0	57,251	866,371	6,500	0	1,067,529	1,067,529	1,249,009
40	69	6,500	0	61,101	924,632	6,500	0	1,158,342	1,158,342	1,343,677
41	70	0	62,939	60,319	912,791	0	62,939	1,248,909	1,182,823	1,370,160
42	71	0	62,939	59,490	900,249	0	62,939	1,345,945	1,210,469	1,385,442
43	72	0	62,939	58,612	886,962	0	62,939	1,449,974	1,241,638	1,401,135
44	73	0	62,939	57,682	872,888	0	62,939	1,561,571	1,276,732	1,417,273
45	74	0	62,939	56,696	857,979	0	62,939	1,681,377	1,316,210	1,433,907
46	75	0	62,939	55,653	842,185	0	62,939	1,810,108	1,360,597	1,451,102
47	76	0	62,939	54,547	825,456	0	62,939	1,947,923	1,409,851	1,507,247
48	77	0	62,939	53,376	807,734	0	62,939	2,095,448	1,464,386	1,569,158
49	78	0	62,939	52,136	788,961	0	62,939	2,253,338	1,524,637	1,637,303
50	79	0	62,939	50,822	769,075	0	62,939	2,422,293	1,591,071	1,712,186
51	80	0	62,939	49,430	748,010	0	62,939	2,603,046	1,664,177	1,794,330
52	81	0	62,939	47,955	725,696	0	62,939	2,796,211	1,744,312	1,884,123
53	82	0	62,939	46,393	702,059	0	62,939	3,002,527	1,831,948	1,982,074
54	83	0	62,939	44,738	677,019	0	62,939	3,222,754	1,927,560	2,088,698
55	84	0	62,939	42,986	650,495	0	62,939	3,457,658	2,031,618	2,204,501
56	85	0	62,939	41,129	622,398	0	62,939	3,707,996	2,144,568	2,329,968
57	86	0	62,939	39,162	592,635	0	62,939	3,974,759	2,267,074	2,465,812
58	87	0	62,939	37,079	561,107	0	62,939	4,258,791	2,399,636	2,612,575
59	88	0	62,939	34,872	527,710	0	62,939	4,560,927	2,542,728	2,770,774
60	89	0	62,939	32,534	492,332	0	62,939	4,882,010	2,696,815	2,940,915
		240,000	1,258,780			240,000	1,258,780			

Management fees reflected in column (4): 1.00%

*This illustration assumes the nonguaranteed values shown continue in all years. This is not likely, and actual results may be more or less favorable. This illustration is not valid unless accompanied by a basic illustration from the issuing life insurance company.

60 Year Summary

	Roth IRA	Indexed UL
After Tax Payments	240,000	240,000
After Tax Cash Flow	1,258,780	1,258,780
Living Values	492,332	2,696,815
Death Benefit	492,332	2,940,915

Roth IRA vs. Indexed Universal Life

Presented By: [Licensed user's name appears here]

Insured: Erin Coppola

Comparison

Roth IRAIncomeIndexed ULInitialInitialYieldTax RateInterest RatePaymentDeath Benefit7.00%28.00%7.00%5,500730,708

		Roth IRA					Indexed Universal Life					
		(1) Annual Deposit	(2) After Tax Cash Flow	(3)	(4) Year End		(5)	(6) After Tax Policy	(7) Year End	(8) Year End	(9)	
	Female	to the	from the	Investment	Account		Policy	Loan	Accum	Cash	Death	
Year	Age	Account	Account	Income	Value		Premium	Proceeds	Value*	Value*	Benefit	
61	90	0	62,939	30,057	454,856		0	62,939	5,222,888	2,862,347	3,123,491	
62	91	0	62,939	27,434	415,157		0	62,939	5,590,281	3,045,627	3,269,238	
63	92	0	62,939	24,655	373,105		0	62,939	5,987,597	3,249,625	3,429,252	
64	93	0	62,939	21,712	328,559		0	62,939	6,418,969	3,478,012	3,606,392	
65	94	0	62,939	18,593	281,371		0	62,939	6,889,441	3,735,350	3,804,245	
66	95	0	62,939	15,290	231,385		0	62,939	7,405,101	4,027,220	4,027,220	
67	96	0	62,939	11,791	178,435		0	62,939	7,959,570	4,346,709	4,346,709	
68	97	0	62,939	8,085	122,345		0	62,939	8,555,836	4,696,246	4,696,246	
69	98	0	62,939	4,158	62,928		0	62,939	9,197,123	5,078,467	5,078,467	
70	99	0	62,928	0	0		0	62,939	9,886,904	5,496,230	5,496,230	

240,000 1,888,159 240,000 1,888,170

Management fees reflected in column (4): 1.00%

*This illustration assumes the nonguaranteed values shown continue in all years. This is not likely, and actual results may be more or less favorable. This illustration is not valid unless accompanied by a basic illustration from the issuing life insurance company.

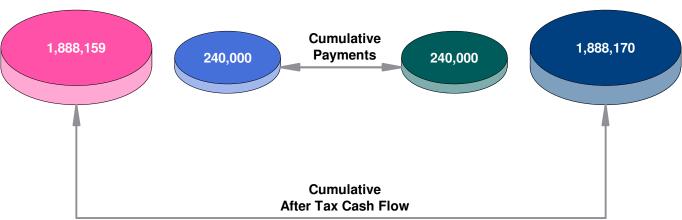
70 Year Summary

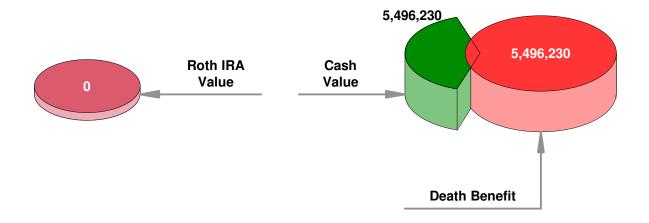
	Roth IRA	Indexed UL
After Tax Payments	240,000	240,000
After Tax Cash Flow	1,888,159	1,888,170
Living Values	0	5,496,230
Death Benefit	0	5,496,230

Date: [Current date appears here]

A Look at Year 70

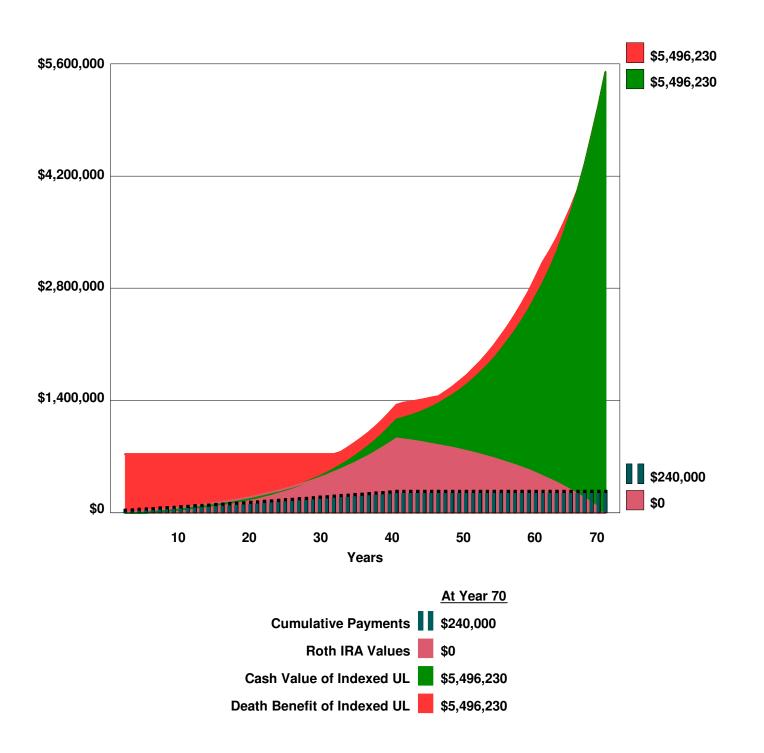
Roth IRA Indexed Universal Life





Insured: Erin Coppola

70 Year Analysis



Presented By: [Licensed user's name appears here]


Matching Values at Age 99 (Year 70)

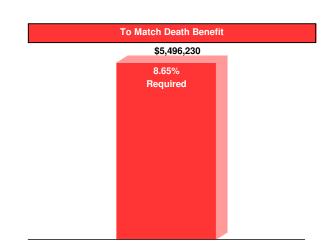
Female Roth IRA Income Indexed UL Initial Initial Yield Tax Rate Interest Rate Payment Death Benefit Age 28.00% 30 7.00% 7.00% 5,500 730,708

Gross Interest Rate Required on Roth IRA to Match Indexed Universal Life Policy Values over 70 Years.

Gross Interest Rate Required

To match Cash Value of: \$5,496,230 8.65% To match Death Benefit of: \$5,496,230 8.65%





Income Tax Considerations

- 1. Roth IRA: Interest is tax exempt.
- 2. Indexed Universal Life:
 - a. Death Benefit including available cash value component is income
 - b. Loans are income tax free as long as the policy is kept in force.
 - c. Withdrawals and other non-loan policy cash flow up to cost basis (not in violation of IRC Section 7702) are income tax free as a return of premium.
 - d. Cash values shown assume most favorable combination of b and/or c.

This illustration assumes the nonguaranteed values shown continue in all years. This is not likely, and actual results may be more or less favorable. This illustration is not valid unless accompanied by a basic illustration from the issuing life insurance company.